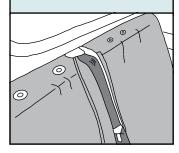
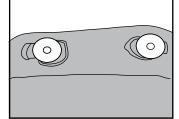


TA3716 Fitting Guide

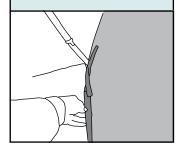
1 Remove headrests and place cover over the seat backrest. Caution, the headrest stalks can be coated with grease.



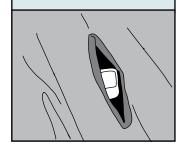
2 Align headrest plastic insertion points with the holes in the seat cover.

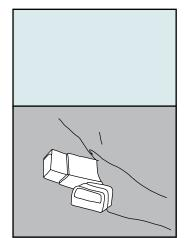


3 Pull the backrest forward and fasten the corresponding Velcro together.

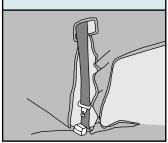


4 Pull seatbelt socket through slit where the base meets the back of the

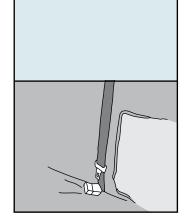




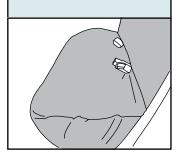
5 Pull tight and fasten central Velcro from top to and square as possible.

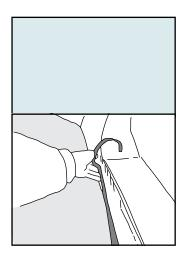


bottom, keeping it as equal

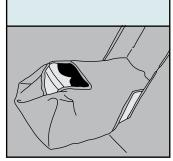


6 Pull the base part of the cover over both corner edges of the seat base and fasten base Velcro strips together behind.





7 Slide central armrest covers over and fasten Velcro together.



8 Attach headrest cover and reattach to the seat.

